

**Shaping policy for development** 



## Tracking International Financing for Disaster Risk Management

The Challenge of Counting

Jan Kellett

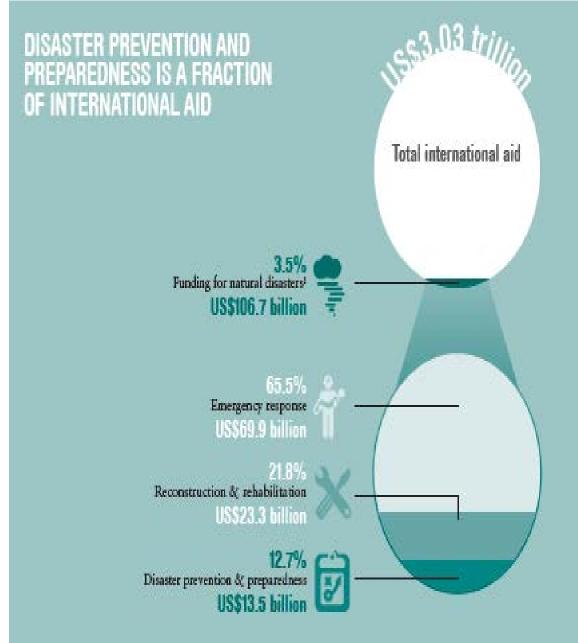
May 2013

# Global: Counting Disaster Risk Management



### Financing DRM: Where do you go?

- OECD DAC: time-delay, code for disaster prevention and preparedness (other codes), only DAC.
- OCHA FTS: humanitarian, voluntary, no code for DRM at all.
- Donor Data/Reports: Accessibility, small picture, comparing?
- Agency Data/reports: accessibility, small picture, comparing?
- Shared Issues:
  - Disaggregation.
  - Project Length.

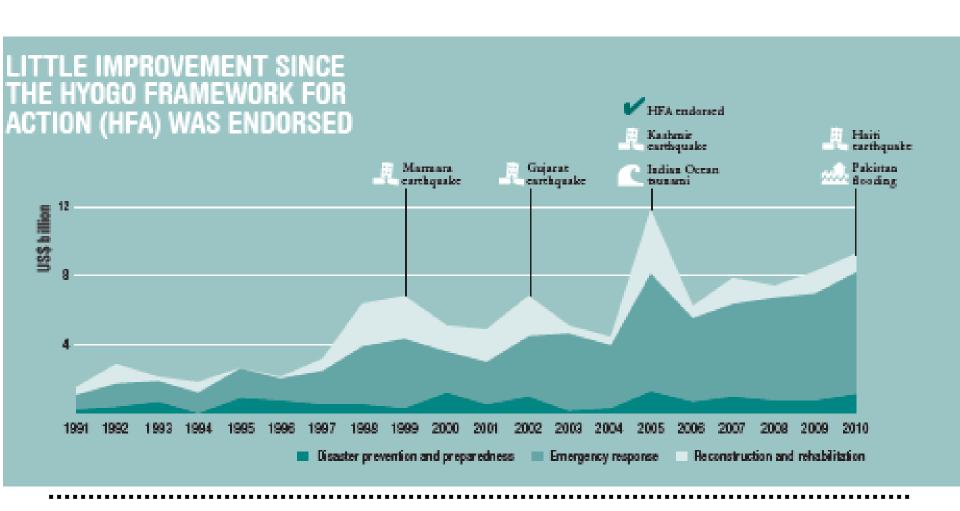


#### How?

- DAC and non-DAC sources.
- Manually examining
  1,048,576 project lines.
- Extracting those that are disaster related.
- Categorizing those into three broad areas



### **Showing BroadTrends**





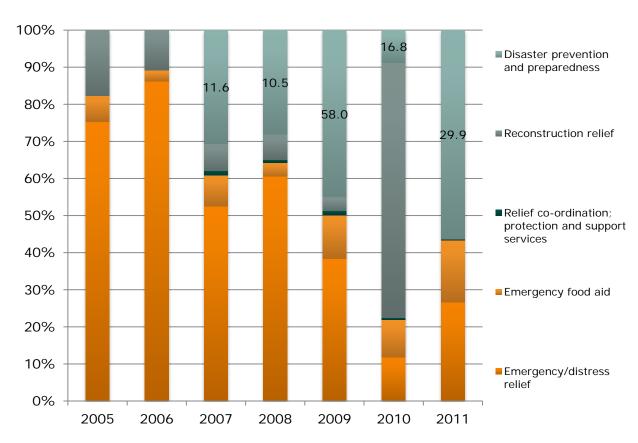
#### The DAT: the ultimate solution?

- What it tells us?
  - Trends of disaster risk management expenditures over time. Donors, recipients, volumes.
  - Loans and grants.
  - Humanitarian or Development
  - HFA related?
- What it doesn't tell us?
  - Activities
  - Most recent

## Country: Counting Emergency Preparedness



#### What global might tell us?



- Disaster, not conflict.
- Prevention, not just preparedness.
- No activity breakdown.
- Essentially = neither comprehensive nor detailed.



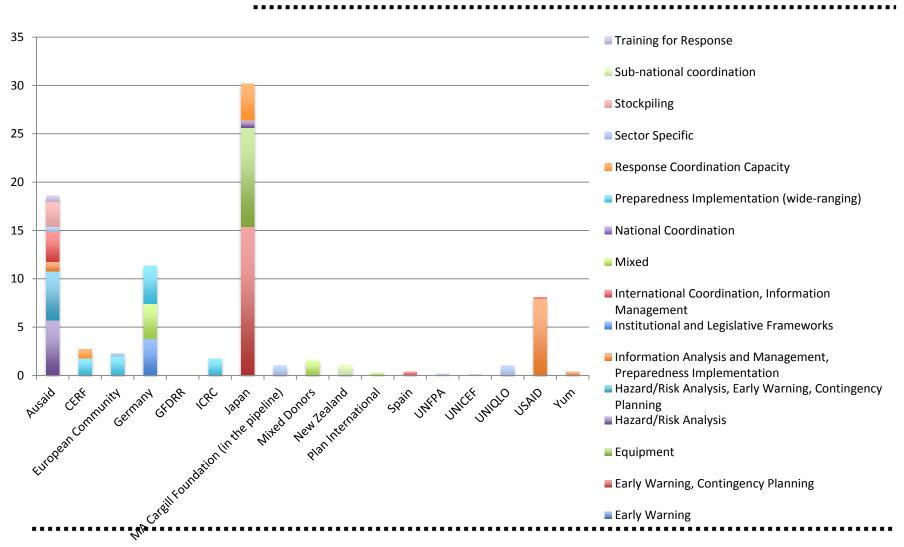
# What Country Investigation Tells us about tracking?

At best rather questionable tracking of emergency preparedness, a series of inter-related reasons:

- Internationally:
  - Who? responsibility? Capacity?
  - How? with what system? Against what priorities? Against what frameworks?
  - What? Semantic clarity and simple knowledge.
- Nationally:
  - Weak capacity: institutions, processes, people.
  - Is it a priority?
- Shared:
  - Meanings and understandings.
  - Plans.

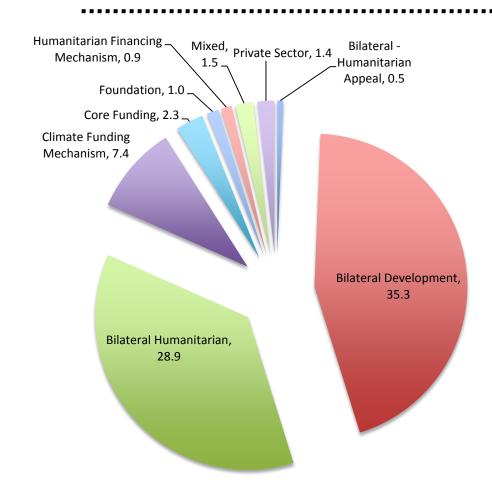


### What I'd like to know: who spends how much on what?



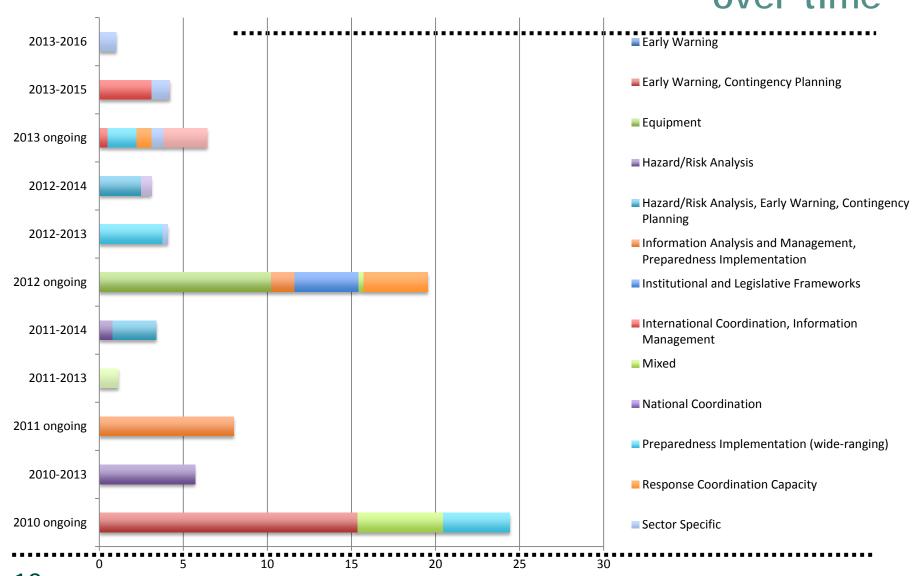


## What I'd like to know: investments from which type of source.





### What I'd like to know: investments over time





#### How did we do that?

- 40 detailed interviews over 10 days.
- Detailed investigation of current data direct to source:
  CERF, Flash appeal, GFDRR, climate funds etc.
- Build a database by hand; individual judgments

33 projects, 18 donors, 4 activity areas, 18 sub-categories

	3
Institutional and legislative frameworks	Institutional and Legislative Frameworks
	National Plan of Action, National Platform
	National Crisis Management Authority
Response Coordination Capacity (Human Resources, Equipment, Processes/Administration)	National Coordination
	Sub-national coordination
	International Coordination
	Human Resource Surge
Information Analysis and Management	Hazard/Risk Analysis and mapping
	Early Warning Systems
	Crisis Information management and communication
Preparedness Implementation (Human Resoures, Equipment, Training)	Contingency planning
	Simulations and Drills
	Training for Response
	Energency Services, Search and Rescue
	0. 1 11. 15. 11.

Stockpiling/Prepositioning

### **Ways Forward**



#### Ways Forward: A selection.

- Work on semantics.
- The basics: getting reporting right.
- Tracking against plans and priorities. (country level.)
- Investing more heavily in specific tailored tracking (DAT?)
- Solutions for embedded DRM: a marker? A % marker?
- Review in-depth the options for reporting and tracking the financing of DRM
- Remembering tracking has real consequences: from decision-making to reinforcing silos.



ODI is the UK's leading independent think tank on international development and humanitarian issues. We aim to inspire and inform policy and practice to reduce poverty by locking together high-quality applied research and practical policy advice.

The views presented here are those of the speaker, and do not necessarily represent the views of ODI or our partners.

Overseas Development Institute 203 Blackfriars Road, London, SE1 8NJ T: +44 207 9220 300

www.odi.org.uk

j.kellett.ra@odi.org.uk



**Shaping policy for development**